# THE GREEN DOT

GUIDELINES FOR ON-PACK USAGE OF THE TRADEMARK



# Introduction

"The Green Dot" trademark is an internationally protected and well-known symbol. These guidelines are intended to help companies using "The Green Dot" on their packaging - based on a valid license agreement with GreenPak - to use the symbol in the correct manner.

# **Definition**

Any reference to **"The Green Dot" trademark** on packaging, must comply fully with the following definition. This definition follows from the trademark statute and is an essential part of license agreements between PRO EUROPE – Packaging Recovery Organisation Europe as the general licensee of "The Green Dot" trademark rights on the one hand and GreenPak on the other hand.

# Official Definition

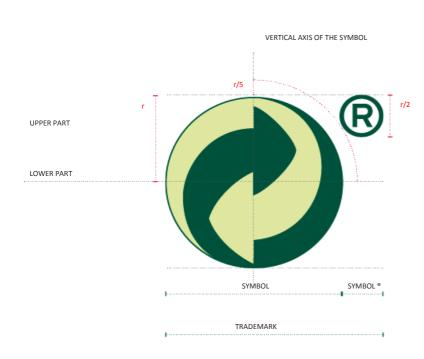
""The Green Dot" trademark on packaging means that for such packaging, a financial contribution has been paid to a national packaging recovery company that has been set up in accordance with the principles defined in European Directive No. 94/62 and the corresponding national law."

# Basic principles of use

#### A) Legibility

The symbol should be immediately identifiable by the consumer - for this it must be clearly visible on the packaging.

#### B) Graphic appearance of the symbol



"The Green Dot" trademark is a circle containing two entwined arrows around a vertical axis. The central axis must be vertical in relation to the wording on the packaging.

It also includes the symbol "®" which shows that "The Green Dot" symbol is a **registered trademark.** 

The symbol is a character from the Chalet typeface family: the font used is **Chalet London Nineteen Sixty.** 

The **diameter** of the circle is half of "The Green Dot's" radius. The space between "The Green Dot" and the symbol "®" is equal to one fifth of "The Green Dot's" radius.

Use of the "®" in connection with "The Green Dot" is strongly recommended, but not obligatory.

#### C) Institutional colours

The arrow pointing left is light green – Pantone 366C.

The arrow pointing right is dark green – Pantone 343C.



#### D) Use on coloured backgrounds

The use of Pantone 366c and 343c or equivalent four colours is not compulsory but is recommended if the label or packaging is printed in 4 colours. In other cases, the symbol may use another colour on a white or coloured background:



The arrow pointing to the right should always be darker than the left-pointing arrow.

## E) Use on photographic backgrounds

"The Green Dot" should contrast as much as possible with photographic backgrounds, which should preferably be

To ensure the symbol is legible, white can be used together with a uniform dark color background.

The symbol can be used as shown below.



The arrow pointing to the right should always be darker than the left-pointing arrow.

#### F) Surrounding margins

A minimum surrounding margin equivalent to the height of the trademark symbol (the <sup>®</sup>) is suggested in order to ensure "The Green Dot" symbol's legibility and integrity. Whenever possible these margins should be wider.

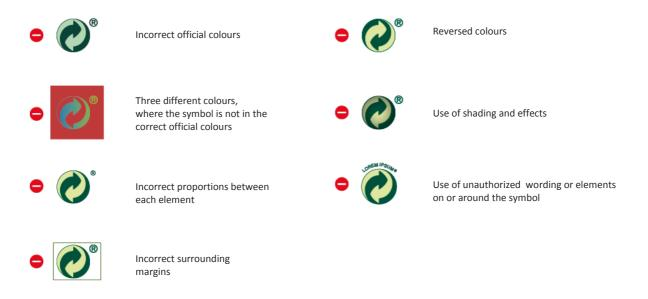


#### **G)** Restrictions

"The Green Dot" symbol cannot be altered. It must be used in full, in the right proportions and colours. No unauthorized wording or graphics are permitted in connection with the symbol.

Any changes in these rules for technical or legal reasons must be included in a written agreement appended to the contract with GreenPak.

#### EXAMPLES OF INCORRECT USE OF "THE GREEN DOT" SYMBOL




#### H) Size

A minimum height of 10 mm is recommended to ensure that "The Green Dot" symbol is identifiable and visible. However, 6 mm can be accepted for small items.

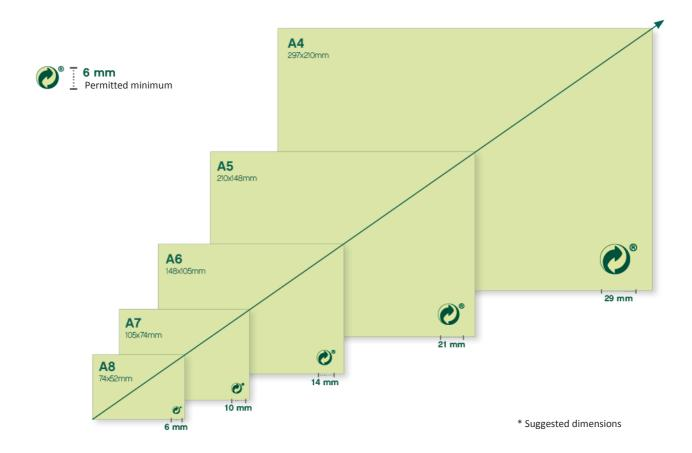
A minimum height of 40 px is recommended for digital use.

NB: Please contact GreenPak if it is necessary for you to use a size smaller than the permitted minimum.



# I) Dimensions and proportions

"The Green Dot" trademark must be instantly visible and identifiable to consumers. Consequently, to ensure it can be easily seen and read, the following proportions should be adhered to.\*



NB: Please contact GreenPak if you need to use a size smaller than the permitted minimum.

## GreenPak-February 2015